Foot supports treatment

For treatment of children with therapeutic shoes, arch supports are often indispensable.

S90 arch supports for children are thin, flexible and offer perfect support and stabilisation for the hindfoot. For children with a tendency towards skewfeet, a bilateral heel frame with two-cheek arch supports is advisable. Surgically corrected club feet and serpentine feet can be treated with the shellshaped S90-arch support children. The flexible rims of the arch support adjust optimally to the shoe shaft and prevent pressure callosities on the children's feet.

A variety of colourful fabrics have been developed especially for children - the colours are very popular. For further information about arch supports and treatment with different materials please ask your orthopaedic specialist. Rigid sickle feet or repositioned club feet with a remaining forefoot adduction are also treated by using three-cheek arch supports with a prolonged medial part. Due to their aluminium or Supralen structure, they ensure a stronger corrective pressure. For lateral foot correction, the child will have to wear anti varus shoes, too, in order to prevent the foot getting squeezed in a 'pair-of-pliers' position.







Postfach 11 06 09 D-42866 Remscheid Germany

SCHEIN ORTHOPÄDIE SERVICE KG Tel. +49(0) 21 91 / 910-201 Fax +49(0) 21 91 / 910-102 E-Mail: info@schein.de www.schein.de





Anti-Varus shoesby scheinOrthotic shoesby scheinSupport shoes ICPby scheinSupport shoesby schein

Autumn / Winter 2010/11



Sickle Foot Therapy

With us, your child's foot is in the best of hands.

Dear parents,

AV

By choosing our sickle foot therapy shoes you have made a good decision. The child's sickle foot is a deformity well to treat, which basically has to be started as early as possible, in order to avoid secondary damages. Already in the early infancy the sickle foot therapy can begin with the corresponding corrective measures.

From the medical point of view, this means, that on the one hand a static correction of the foot in malposition is done and on the other hand a dynamic correction is training the foot in order to remedy muscular unbalance. The examples of treatment continue from infancy to adolescence. With our anti-varus shoes your child is taking advantage of our special experience, reaching back to the year of foundation in 1879. For more than 25 years we have been continuing our research and development work in the field of the anti-varus shoes and have influenced considerably the, for children especially appropriate design. The result is giving evidence of our efforts. Nowadays we have become world market leader and have accompanied several 100.000 children successfully during their therapy.

The special features of our shoes lead to a successful conservative treatment of the sickle foot malposition and do meet your expectations as far as therapy, wearing comfort and fashionable design is concerned.

Should you have further questions or concerns, please do not hesitate to contact us. We remain at your service together with our partners, the orthopaedic specialized shoe shops.

Your Schein Orthopädie Service Team



Sickle Foot Therapy

AV

Baby Sickle Foot Orthosis

The sickle foot orthosis is made from soft leather and shaped like a shoe. The posterior foot is held securely between the guiding heel cap and the broad strap that runs along the dorsum of the foot. The orthosis is used mainly for infants and small children of crawling age. For older children, it is only applicable as a night cradle for adductus positions of the forefoot which require further redressment.



Code No: 039101 - right 039102 - left

13 sizes from 80 - 150 mm (not suitable for walking)



Corrective equipment:

The Baby Sickle Foot Orthosis is delivered with pre-assembled soft tension spring plus one blue spring for medium and one red spring for maximum traction, also with one fixing device.



with dynamic correction



with fixable correction device

The defective position of the forefoot is corrected by means of a lateral spring pull in the split orthosis sole which is situated at the same height as the Lisfranc's joint. The forefoot is guided by a shaft with tension strip reinforcements.

The toes can move freely. Depending on the severity of the contracture, the tension springs can be used with different degrees of traction.

Once the corrected position of the foot has been reached, it can be held permanently by means of a fixing element, which is used in place of the spring.

For size determination, the foot must be stretched completely.



Baby Sickle Foot Shoe

Code No: 039501 - right 039502 - left

8 sizes from 80 - 150 mm

The Baby Sickle Foot Shoe is fitted with a constant anti-varus correction. The shaft is reinforced by an appropriate cap. The outsole also permits standing and walking.



BSF shoe in neutral position

Code No: 039506 - right 039507 - left

8 sizes from 80 - 150 mm

For treatment of a one-sided sickle foot, the healthy foot can be fitted with a sickle foot shoe in neutral position.

Sickle Foot Therapy

Sickle and Club Foot Cradles

With this coloured polyethylene cradle, variable passive correction of sickle foot or repositioned club foot with remaining adductus position is easily possible. Due to fixation of the heel, midfoot and forefoot can be redressed towards the lateral side in the required manner. By means of this orthosis it is possible to correct the three club foot deformities. The cradle is applied in malposition and then redressed gradually towards the corrected position. Due to locking joints, this position is then kept up. Correction is effected in the following order: heel, forefoot, dorsiflexion. For a slight dorsiflexion component, an additional thigh frame achieves the 90-degreeposition of the knee in order to relieve the calf musculature.



15 different sizes from 7 to 23 cm

| (whi | te = Code-Nr. 035270- = Code-Nr. 035271- = Code-Nr. 035272- |
|--------------|---|
| 1 due | = Code-Nr. 035271- |
| red | = Code-Nr. 035272- |
| (whi | te = Code-Nr. 035260- |
| 2 blue | te = Code-Nr. 035260- e = Code-Nr. 035261- = Code-Nr. 035262- |
| red | = Code-Nr. 035262- |





Anti-varus shoes for correction assurance of adducted feet (pes adductus) and children with club-feet.

The effect of the anti-varus shoe is based on the well-tried three-points-correction.

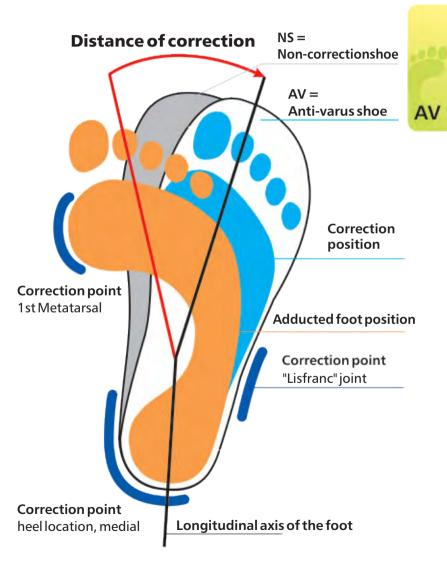
- 1. The posterior foot is held upright by a full length heel cap which prevents torsion effects in the ankle joint during the necessary forefoot correction.
- 2. The lateral pressure at the cuboid corresponds to the hypomochlion around which the forefoot is forced into the correction position. That is why the lateral end point of the overlapping heel cap is to be found here.
- 3. The third correction point is to be found at the front, medial, on a level with the proximal joint of the big toe.

Here the foot is prevented from returning into the defective position.

There is an indication for anti-varus shoes during treatment of walking children with forefoot adduction such as those found with adducted, serpentine or club foot.

The growth guidance is carefully directed by the shaft from and the size overmeasure.

4. Correction comes into effect at a lateral axis deviation of at least 8°.











Also available as orthotic shoe













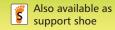




Foot measuring gauge for therapeutic children's shoes.

The new foot-measuring device from schein gives the correct foot length measurement for all schein therapeutic children's shoes. On the back of the gauge you can find a guide to the different widths available in the orthotic and support ranges.Please note, that this device can only be used for sizing schein range of footwear.









CH.

(1)







SYMPATEX

AV

The application of 100% waterproof and optimum breathable Sympatex membrane provides additional wear comfort. By the intelligent material combination freedom of motion is guaranteed at any weather condition.















Orthotic Shoe Care

Child shoe care with orthotic support

Parents want to have healthy children. They are therefore all the more concerned if a handicap is noticed with their child which needs the wearing of orthotics. It frequently seems inconceivable to parents that their child can develop freely and move despite this restriction, just like healthy children of the same age. The high wearing comfort of the orthotic shoes from schein also provide substantial relief, in connection with an optimal fit, a high degree of standing safety and ease of putting on. The optically appealing design leaves nothing to be desired compared to normal shoes. This is supported by the high degree of acceptance with both parents and children alike. All orthotic shoes from schein can be individually adapted to accept orthopaedic fittings.

Special equipment characteristics

- Optimal fit for the acceptance of different orthotic supports and foot widths. Thanks to the availability of 4 widths TN5, TN7, TN8 and TN9, the normal foot can also be equipped with a narrow orthotic shoe in case treatment is required on just one side.
- The orthotic shoes are lined with hard-wearing calfskin or with a textile lining material.
- The "Micropore" midsole and PU outsole act to absorb shocks and are suitable to accommodate any fittings which may be required.
- The broad contact area ensures a safe standing position and gait pattern.
- The laces and/or fasteners are placed as far forward as possible, in order to make it easy to put the shoes on and taking them off.



TN5

TN8

Size measurement directly on the foot

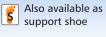
The foot measuring instrument was designed especially for all therapeutic children's shoes from schein. It takes into account the increasing number of toes in the measuring scale. On the reverse side there is a width table for orthotic and support shoes. The measuring instrument is only suitable for use with schein shoes. (Code No. 032640-001)













Also available as anti-varus shoe

Also available as support shoe







TN8 - 370520 / 23 - 38



| 10 | TN7 - 044160 / 24 - 44 |
|-----------|------------------------|
| | TN8 - 044165 / 18 - 45 |
| David | TN9 - 044170 / 18 - 45 |
| ZILLEWICH | ٢ |

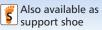
0



77

Frankie













Jonas





| (| | |
|------------|------------------------|--|
| 2 | TN7 - 044630 / 20 - 40 | |
| - | TN8 - 044635 / 20 - 40 | |
| Jan | TN9 - 044640 / 20 - 40 | |
| | 2 | |
| DO LE KIND | | |
| | | |









TN5 - 363760 / 26 - 38 TN8 - 373760 / 26 - 38

Arne DERVERSION






91

Andre

TN5 - 363100 / 24 - 35

A LEFRIC





Eimited quantities, while stock last! Phone +49(0) 21 91 / 910 201















| 122 Nolo | TN5 - 363490 / 21 - 38 TN8 - 373490 / 21 - 38 |
|-------------|--|
| Nele | X |
| BITLEN/OR | MV 2 |





Also available as anti-varus shoe





Also available as anti-varus shoe















Support shoes (CP-ICP) for instabilities with lower extremities

As a supplement to our support shoes, schein is now offering special models with a higher shaft. These shoes are especially intended for patients with cerebral or spinal motion disorders for whom treatment with arch supports is not sufficient.

Thanks to the high shaft guidance of the distal lower leg and foot these special support shoes can substitute a peripheral orthosis. To support the foot, a foot bedding will be required.

The shoes are distinguished by the following special features:

- Size-dependent shaft height reaching far over the ankle
- Lateral shaft reinforcement due to very stable heel cap
- The reinforcement in the area of the Achilles tendon has been omitted
- Sole reinforcement, since it is assumed that the talocalcanean joint needs to be stabilized
- Platform throughsole made of light micropore material, which is suitable for many different finishings
- Separate outsole which has to be glued on after the finishing work on the sole has been done
- All-around padding of the shaft lining, except for the toe area
- Exchangeable padded inlay sole
- Wide slip-in
- Velcro closing via roller loops
- Two widths in ICP 4 and ICP 6
- Variable construction by individual modules possible
- Lining made of high-quality calfskin
- Shaft made of soft nubuk calf leather in different colours



Uppers



045983 - Sandal blue - 22-45



045993 - Sandal red - 22-32



045963 - Velcro shoe blue - 22-45



045973 - Velcro shoe red - 22-32



045953 - Velcro shoe black - 22-45

Accessories



045923 - Velcro shoe red - 22-32




045943 - Velcro shoe blue - 22-45



045933 - lace-up shoe blue - 22-45



045099 - midsole/reinforcement delivery time approx. 4 weeks



041940 - sole sheet available ex stock



045093 - insole with or without leather cover delivery time approx. 4 weeks



045098 - welt delivery time approx. 4 weeks



045097 - butterfly-shaped pre-moulded counters delivery time approx. 4 weeks





 S4
 ICP4 - 045980 / 22 - 45

 Valentin
 ICP6 - 045985 / 22 - 45

 delivery time approx. 4 weeks



Love ICP6 - 045995 / 22 - 32 delivery time approx. 4 weeks









Elimited quantities, while stock last! Phone +49(0) 21 91 / 910 201

39



Support Shoe Treatment

Due to many different construction characteristics, schein support shoes can be used to treat a variety of foot and walking problems in children and adolescents. Schein shoes have been successfully used for the following indications:

- Support of painful ankle joints caused by:
 - juvenile rheumatoid arthritis
 - any other form of arthritis
- Support of joints with weak ligaments:
 - after lesion of the ankle joint ligaments
 - in cases of inborn aplasia of the fibular bone
- Guidance of neurologically impaired
 - joints caused by:
 - cerebral palsy
 - spina bifida
 - poliomyelitis
- · Embedding of light and medium foot deformities (using the appropriate inlays or orthosis).

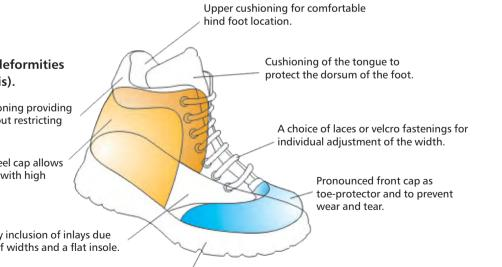
Upper edge cushioning providing a good hold without restricting movement.

The butterfly-shaped heel cap allows free rolling of the foot, with high lateral stability.

> Allows easy inclusion of inlays due to choice of widths and a flat insole.

Important characteristics:

- The upper is made from leather, using high-guality seam material as well as sturdy toe and heel caps.
- The specially shaped solid heel caps in conjunction with the high upper offer optimum support for the hind foot.
- The outsoles are made according to the highest technological standards for comfort. They are light, extremely wear-resistant, shock-absorbing, and have a non-slip profile.
- Variable fitting properties by 3 available widths.
- High quality calf leather lining, trainers with textile lining.



Highly wear-resistant out-soles and heels with non-slip profile.







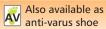


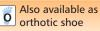
















43



Also available as orthotic shoe



Also available as anti-varus shoe

Also available as orthotic shoe

44

Eimited quantities, while stock last! Phone +49(0) 21 91 / 910 201



Also available as anti-varus shoe ÂV





S

46



Eimited quantities, while stock last! Phone +49(0) 21 91 / 910 201

47

Also available a anti-varus shoe

Also available as orthotic shoe